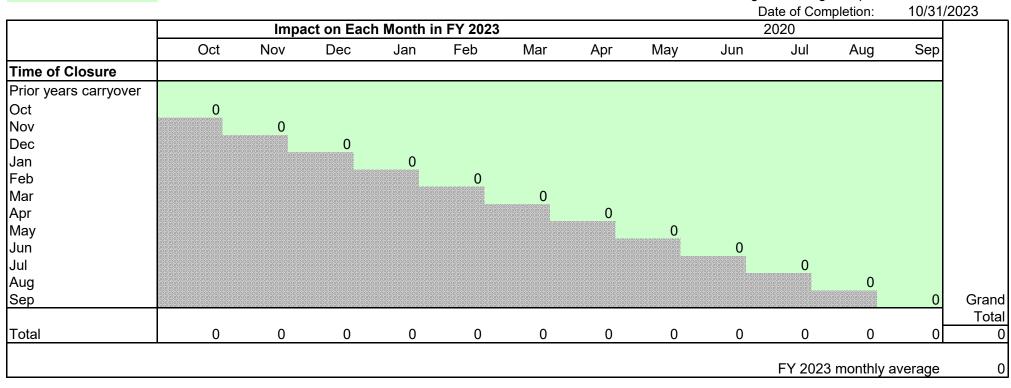
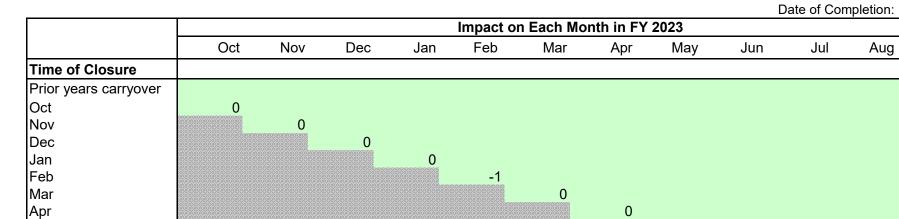
	A	В	С	D	E	F							
1	Alabama			Fiscal Year to which credit applies:		2024							
2				Date of Completion:	10/31/2023								
3													
4													
_	Impact of All Changes			Caseload Reduction Calculation									
	Earned Income Disregard	625		FY 2005 TANF Caseload	20,040								
	NonCompliance JOBS Applicants	-1		FY 2005 SSP Caseload	257								
	NonCompliance JOBS Recipients	-54		Total FY 2005 Caseload	20,297								
	NonCooperation CS Applicants	-3		FY 2023 TANF Caseload	5,635								
10	NonCooperation CS Recipients	-60		FY 2023 SSP Caseload	0								
11	Time Limit Hardship Ext. DQ	0		Total FY 2023 Caseload	5,635								
12	Applicant Job Search	-75		Excess MOE Cases in FY 2023	1,464								
13	JOBS Voluntary Quit	0		Adjusted FY 2023 Caseload	4,171								
14	NonCompliance JOBS Recipients-2	-48		Caseload Decline	16,126	79.5%							
15	NonCooperation CS Recipients -2	-53		Decline – Net Impact	16,457								
16	Failure to Repay Misspent Benefits	0											
17	Drug Screening Applicants	0		Caseload Reduct	ion Credit =	79.5%							
18	Drug Screening Recipients	0											
19													
20													
21													
22													
23													
24													
25													
-	Net Impact	331											
27													
28													

FORM ACF-202 – TANF CASELOAD REDUCTION REPORT Two-Parent Credit

	А	В	С	D	E	F	
1	Alabama Fiscal Year to which credit applies:						
2				Date of Completion:	10/31/2023		
3	PART 2 – Estima	ate of Case	eloa	ad Reduction Credit 2-Parent Caseload	1		
4							
5	Impact of All Changes			Caseload Reduction Calculation			
6	Earned Income Disregard	4		FY 2005 TANF 2-Parent Caseload	48		
7	NonCompliance JOBS Applicants	0		FY 2005 SSP 2-Parent Caseload	257		
8	NonCompliance JOBS Recipients	0		Total FY 2005 Caseload	305		
9	NonCooperation CS Applicants	0		FY 2023 TANF 2-Parent Caseload	34		
10	NonCooperation CS Recipients	0		FY 2023 SSP 2-Parent Caseload	0		
11	Time Limit Hardship Ext. DQ	0		Total FY 2023 2-Parent Caseload	34		
12	Applicant Job Search	0		Excess MOE 2-Parent Cases in FY 20	9		
13	JOBS Voluntary Quit	0		Adjusted FY 2023 Caseload	25		
14	NonCompliance JOBS Recipients -2	0		Caseload Decline	280	91.7%	
15	NonCooperation CS Recipients -2	0		Decline – Net Impact	284		
16	Failure to Repay Misspent Benefits	0					
17	Drug Screening Applicants	0		2-Parent Caseload Reducti	on Credit =	91.7%	
18	Drug Screening Recipients	0	_				
19			_				
20							
21							
22							
23							
24							
25							
26	Net Impact	4					
27							
28							

Drug Screening Recipients





0

-1

0

0

Policy Name

Alabama

May

Jun

Jul

Aug

Sep

Total

OMB Approval #: 0970-0338

0

0

0

Time Limit Hardship

0

0

0

0

0

0

-1

-1

Expiration Date:

FY 2023 monthly average

Time Limit Hardship Extension Disqualification Date of Completion: 10/31/2023

Sep

Grand

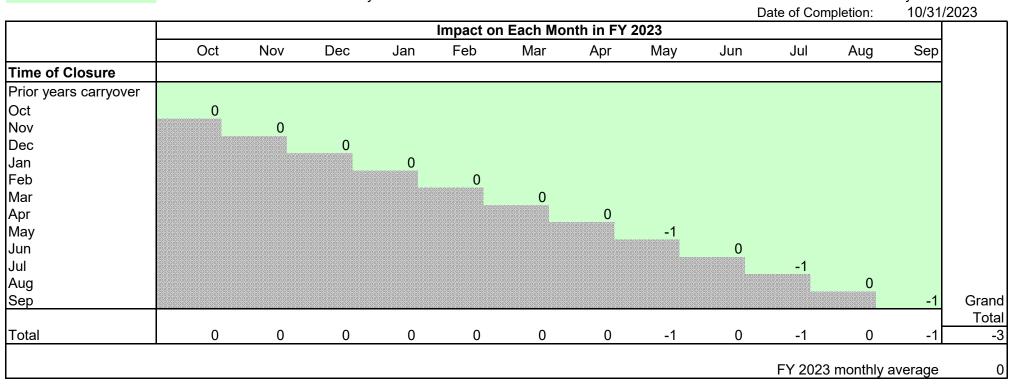
Total

-2

0

0

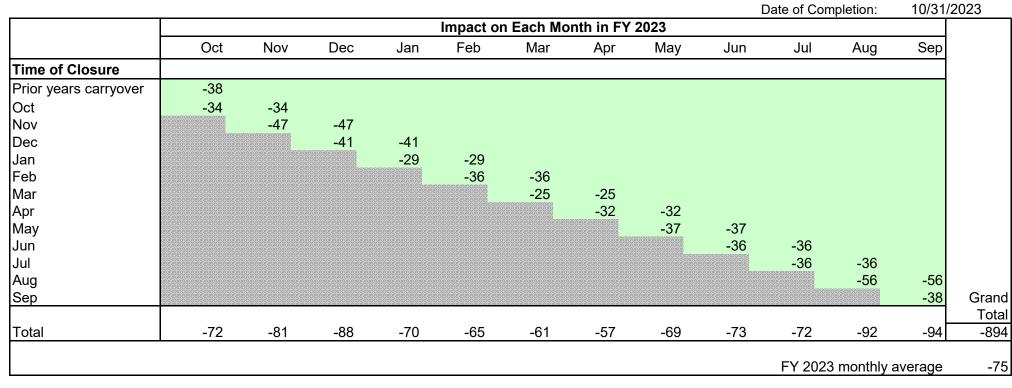
0



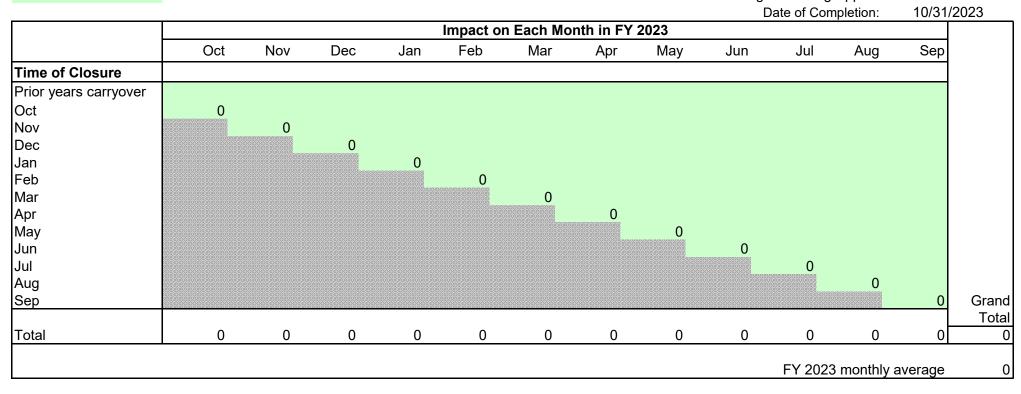
Policy Name

Policy Name

Applicant Job Search



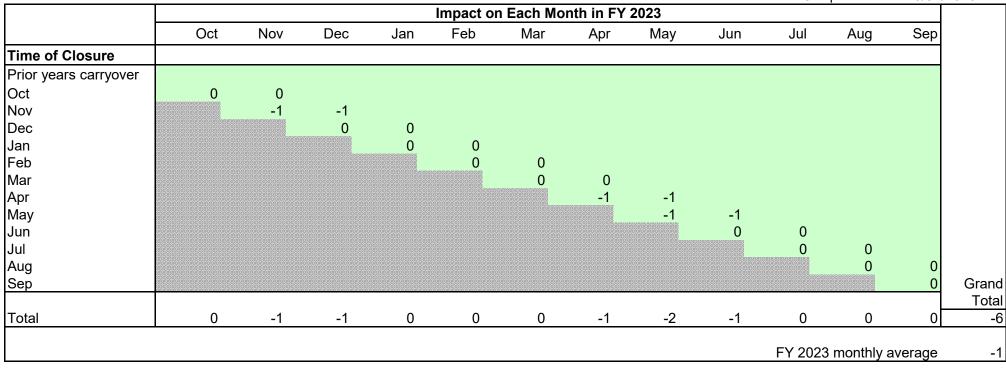
Drug Screening Applicants



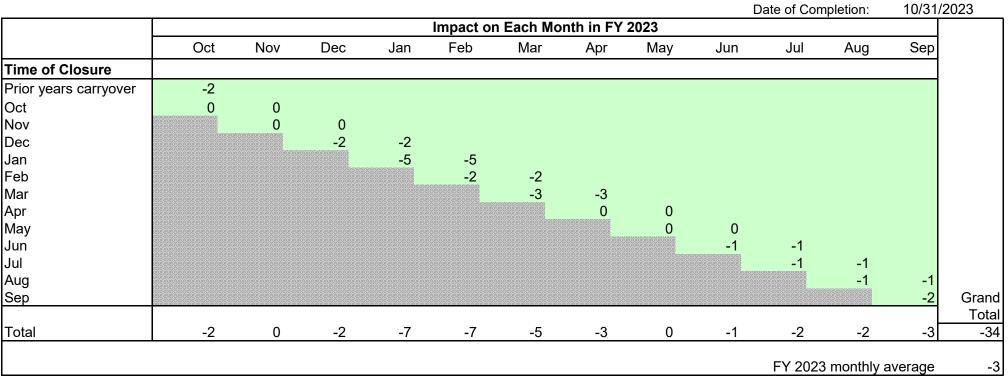
Policy Name

Non-Compliance with JOBS -Applicants

Date of Completion: 10/31/2023



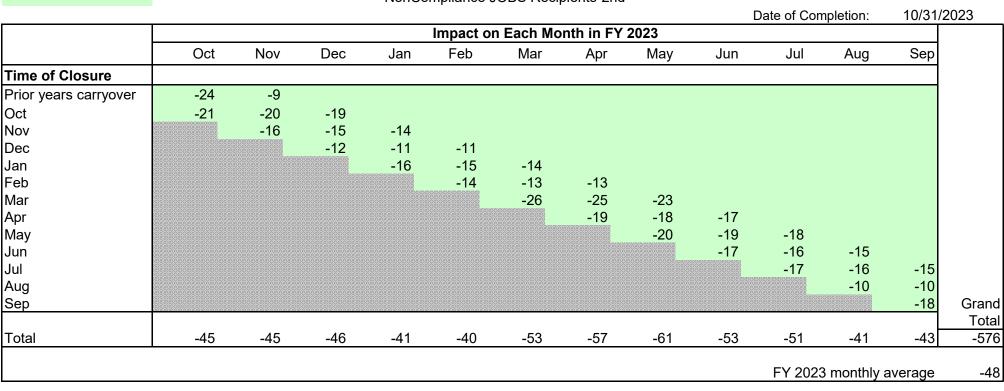
		Polic	y Name				No	n-Coopera		Child Suppo		ents (12 M 10/31/2	
					Impact or	Date of Completion: n Each Month in FY 2023						10/01/	2020
	Oct	Nov	Dec	Jan	Feb	Mar	Apr	May	Jun	Jul	Aug	Sep	
Time of Closure													
Prior years carryover	-47	-34	-31	-24	-24	-18	-18	-19	-19	-12	-6	0	
Oct	-19	-18	-17							-12	-11	-11	
Nov		-10	-10	-9							-6	-6	
Dec			-16	-15	-14							-10	
Jan				-9	-9	-8							
Feb					-11	-10	-10						
Mar						-14	-13	-13					
Apr							-12	-11	-11				
May								-10	-10	-9			
Jun									-15	-14	-14		
Jul										-14	-13	-13	
Aug											-11	-10	
Sep												-22	Grand
Total	-66	-62	-74	-57	-58	-50	-53	-53	-55	-61	-61	-72	Total -722
	FY 2023 monthly average						-60						



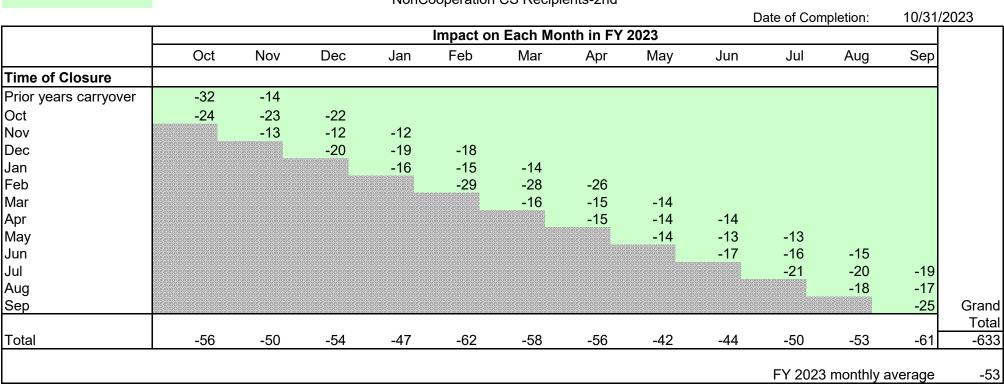
Policy Name

Non-Cooperation with Child Support-Applicants

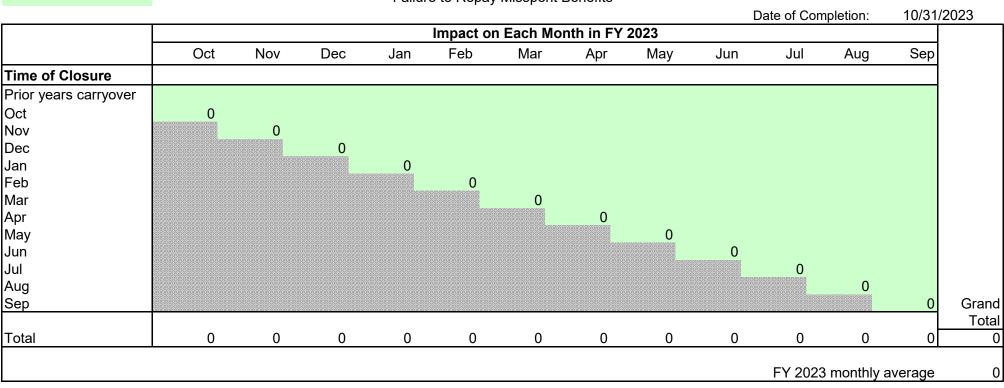
	Policy Name							Non-Compliance with JOBS-Recipients (1				12 Month DQ)	
										Date of Cor	npletion:	10/31/	2023
		Impact on Each Month in FY 2023											
	Oct	Nov	Dec	Jan	Feb	Mar	Apr	May	Jun	Jul	Aug	Sep	
Time of Closure													
Prior years carryover	-47	-36	-31	-25	-25	-16	-16	-19	-24	-18	-9	0	
Oct	-8	-8	-7							-5	-5	-5	
Nov		-4	-4	-4							-5 -3	-2 -8	
Dec			-13	-12	-12							-8	
Jan				-9	-9	-8							
Feb					-15	-14	-14						
Mar						-24	-23	-22					
Apr							-14	-13	-13				
Мау								-10	-10	-9			
Jun									-7	-7	-6		
Jul										-11	-10	-10	
Aug											-6	-6	
Sep												-11	Grand
Total	-55	-48	-55	-50	-61	-62	-67	-64	-54	-50	-39	-42	Total -647
	FY 2023 monthly av						average	-54					



NonCompliance JOBS Recipients-2nd



NonCooperation CS Recipients-2nd



Failure to Repay Misspent Benefits

FORM ACF-202 – TANF CASELOAD REDUCTION REPORT Excess MOE Worksheet

	А	В	С	D	E	F
1	Alabama			Fiscal Year to which cred	it applies:	2024
2				Date of Co	10/31/2023	
3		Evene		Calculation Worksheet		
4						
5	Caseload Data			Expenditure Data		
6	FY 2005 TANF Caseload	20,040		Total Expenditures		
7	FY 2005 SSP Caseload	257		FY 2023 Total Federal Expenditure	es	\$92,463,561
8	Total FY 2005 Caseload	20,297		FY 2023 Total MOE Expenditures		\$85,432,601
9	FY 2023 TANF Caseload	5,635		Total Expenditures (Federal + M	OE)	\$177,896,162
10	FY 2023 SSP Caseload	0				
11	Total FY 2023 Caseload	5,635		Assistance Expenditures		
12				FY 2023 Federal Expenditures on Assi	stance	\$17,703,614
13	2-Parent Caseload Data			FY 2023 MOE Expenditures on Assista	ance	\$1,119,820
14	FY 2005 2-p TANF Caseload	48		Total Expenditures on Assistance (F	\$18,823,434	
15	FY 2005 2-p SSP Caseload	257		Percentage of Expenditures on Assista	10.58%	
16	Total FY 2005 Caseload	305				
17	FY 2023 2-p TANF Caseload	34		Expenditures Per Case		
18	FY 2023 2-p SSP Caseload	0		Average Expenditures per Case		\$31,570
19	Total FY 2023 Caseload	34		Average Expenditures per Case on As	sistance	\$3,340
20						
21				MOE and Excess MOE		
22				Required MOE (80% or 75%)		\$39,214,118
23				Excess MOE Expenditures		\$46,218,483
24				Excess MOE Expenditures on Assistar	ice	\$4,890,440
25	Adjusted Caseload Data					
26	Adjusted FY 2023 Overall Caseload	4,171		Assistance Cases Funded by	Excess MOE	1,464
27	Adjusted FY 2023 2-parent Caseload	25		2-Parent Assistance Cases Funde	d by Excess MOE	9
28						
29						
30						
31						
32						